Controlling Risks Safety Lifecycle



Objective

 Introduce the concept of a safety lifecycle and the applicability and context in safety systems.



Lifecycle Management

- A risk based management plan for a system or subsystem from conception to decommissioning.
- (and re-commissioning)



Standards - IEC61508

- (part 7.1) structure, in a systematic manner, the phases in the overall safety lifecycle that shall be considered in order to achieve the required functional safety of the E/E/PE safety-related systems.
- document key information relevant to the functional safety of the E/E/PE safety-related systems throughout the overall safety lifecycle.



IEC 61508 Definition

Safety Lifecycle (IEC 61508)

necessary activities involved in the implementation of safety-related systems, occurring during a period of time that starts at the concept phase of a project and finishes when all of the E/E/PE safety-related systems, other technology safety-related systems and external risk reduction facilities are no longer available for use.



Standards - IEC61511

- (part 6) define the phases and establish the requirements of the safety life-cycle activities;
- organize the technical activities into a safety life cycle;
- ensure that adequate planning exists (or is developed) that makes certain that the safety instrumented system shall meet the safety requirements.
- (part 7) demonstrate by review, analysis and/or testing that the required outputs satisfy the defined requirements for the appropriate phases of the safety life cycle identified by the verification planning.



IEC 61511 Definition

Safety Lifecycle (IEC 61511)

necessary activities involved in the implementation of safety instrumented function(s) occurring during a period of time that starts at the concept phase of a project and finishes when all of the safety instrumented functions are no longer available for use

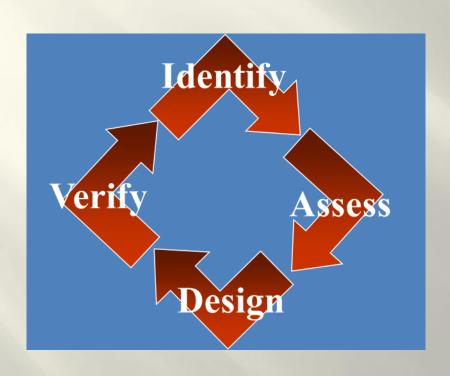


MIL-STD-882d Definition

• <u>Life cycle</u>, All phases of the system's life including design, research, development, test and evaluation, production, deployment (inventory), operations and support, and disposal.'



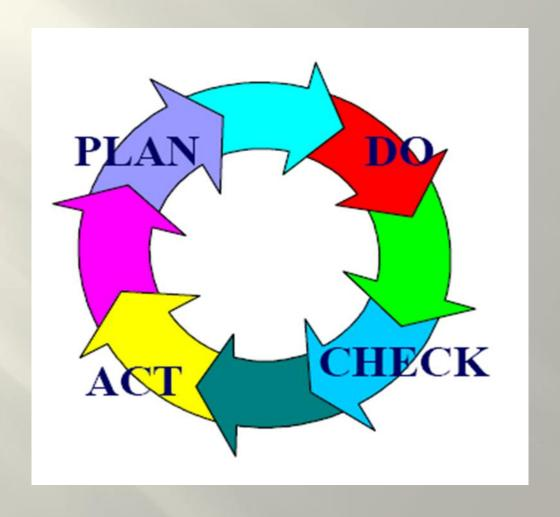
Safety Lifecycle Approach



- The safety lifecycle approach, as described in ISA 84.01, IEC 61511, and IEC 61508:
 - ✓ utilizes common sense
 - ✓ is a closed loop process
 - ✓ Is continuous/has no end



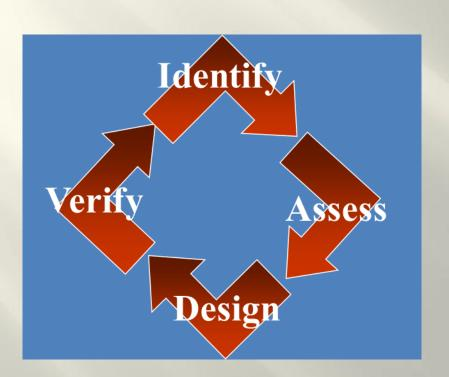
Quality Systems Approach





ISO & IEC Comparison

IEC Model



ISO Model



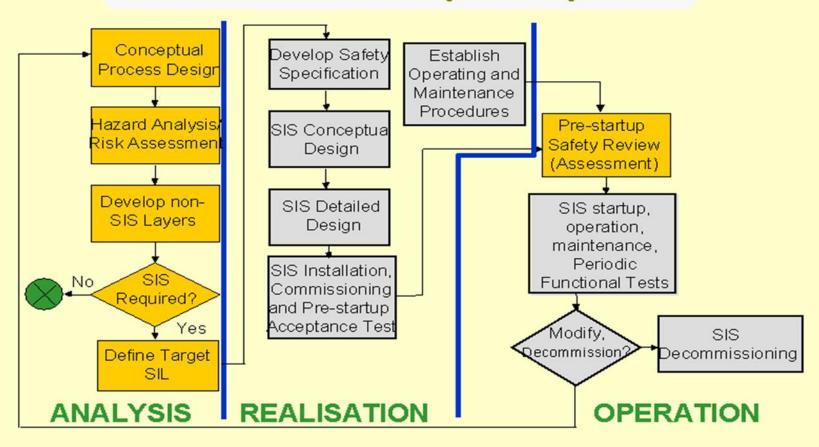


Safety Lifecycle Model

- Divided into three phases
 - Analysis Phase the problem is identified and assessed
 - Realization Phase the problem is solved and verified
 - Operational Phase the solution is put into use

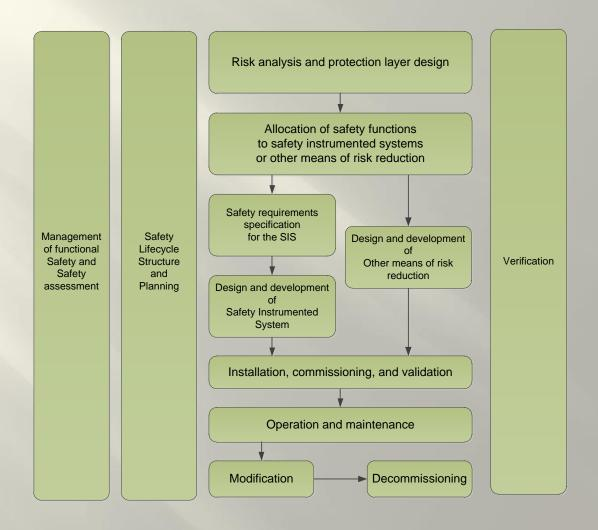


ISA 84.01 Safety Lifecycle



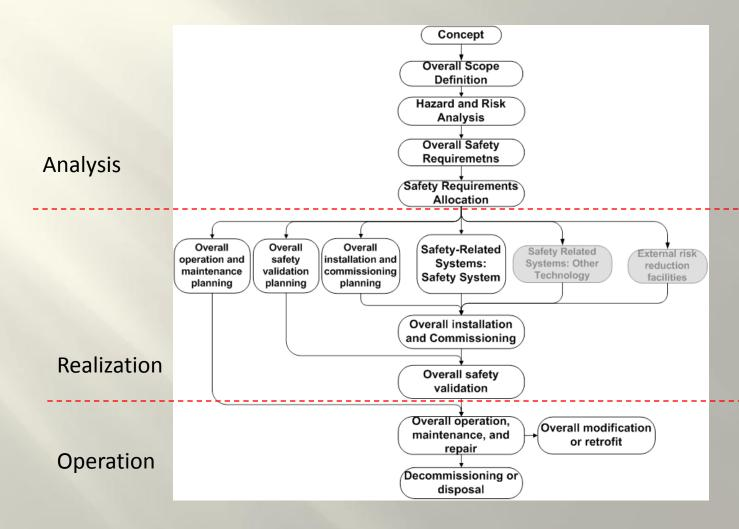


IEC 61511 Lifecycle





IEC61508 Lifecycle





Analysis Phase

Concept

- Develop an understanding of the equipment under control & its environment (physical & legal)
- Determine likely hazard sources
- Collect info on determined hazards (radiation, RF, electricity,...)
- Hazard interaction with other equipment

Scope Definition

- Determine process/system boundaries
- Determine the scope of hazards



- Scope Definition
 - Determine the physical equipment to be included in hazard/risk analysis
 - Determine the subsystems associated w/ the hazards
 - Determine what external events will be included
 - Determine types of accident-initiating events



- Hazard & Risk Analysis
 - Develop hazards list & events
 - Includes fault conditions & misuse
 - Abnormal & infrequent operation modes
 - Determine event sequences
 - Determine the likelihood & consequences for each event
 - Evaluate the risk



- Overall Safety Requirements
 - Specify necessary safety functions
 - Functions will not be defined in technology-specific terms
 - Determine necessary risk reduction
 - Qualitative or quantitative
 - Determine safety integrity requirement for each safety function
 - This is an interim stage toward determining SILs



- Safety Requirements Allocation
 - Specify safety-related systems to be used
 - External risk reduction facilities
 - E/E/PE safety-related systems
 - Other technology safety-related systems
 - Allocate safety integrity level to each E/E/PE safety-related system
 - Done after taking into account risk reductions from external risk facilities and other technology safety-related systems
 - Ends with a Safety Requirements Specification document

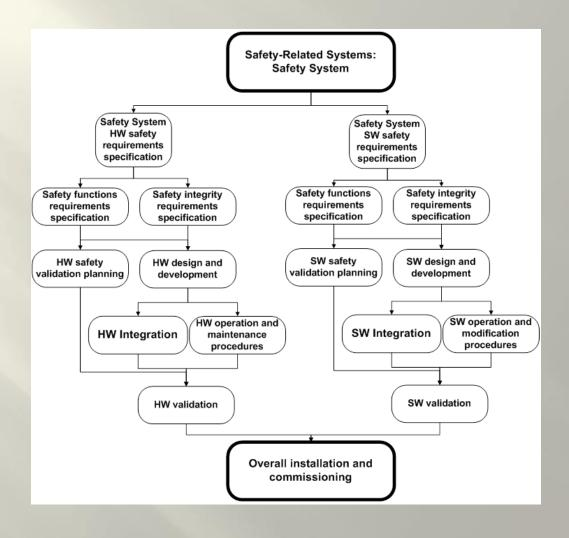


Realization Phase

- Technology & Architecture selections
- Determine test philosophy
- Perform reliability and safety evaluation to determine if you met your target SIL requirement
- Develop SIS conceptual design
- Prepare detailed design document (wiring diagrams; installation plans, etc.)
- Install system, commission, & perform acceptance testing



IEC61508 Realization Phase





Operations Phase

Design Validation

- ✓ Does the system solve the problems identified during the hazard analysis?
- ✓ Have all necessary design steps been carried out successfully?
- ✓ Has the design met the target SIL for each safety instrumented function?
- ✓ Have the maintenance procedures been created and verified?
- ✓ Is there a management of change procedure in place?
- ✓ Are operators and maintenance personnel qualified and trained?



Operations Phase

 Lifecycle continues with evaluations of system modifications and decommissioning activities

 Validation reviews the safety lifecycle activities and ensures that all steps were carried out and documentation is in place



Summary

- The safety lifecycle was created to
 - help safety instrumented system designers build safer systems
 - help create more cost effective systems
- Various lifecycle models exist but contain similar steps
- Documentation at every step is key to managing your system effectively

